



FD-ECH12

Sensor head ø12





*Please note that accessories depicted in the image are for illustrative purposes only and may not be included with the product.

Specifications

Model			FD-ECH12
Pipe size	Outer diameter of pipe		ø12 0.47"
	Installable range		12.0 0.47" ± 0.15 mm 0.01"
	Pipe materials		Polyurethane, nylon, PFA,*1 other*2
Supported gases			Air, nitrogen, argon, and other gases*3
Supported gas temperature			-10°C to +60°C 14 to 140°F
Operating pressure range			0 to 0.75 MPa (upper limit depends on pipe specifications)
Flow rate detection principle			Ultrasonic transmission time difference method
Rated flow rate	(volume flow rate)		180 L/min 6.35 CFM * Initial display
	(20°C 68°F, atmospheric pressure conversion)	Gas at 20°C 68°F, 0.2 MPa	540 L/min 19.1 CFM
		Gas at 20°C 68°F, 0.4 MPa	900 L/min 31.8 CFM
		Gas at 20°C 68°F, 0.6 MPa	1260 L/min 44.5 CFM
Repeatability			Response time 250 ms: ±2.5% of F.S.*4*5
Display resolution	Instantaneous flow		0.1/1 L/min
	Accumulated flow		0.1/1/10/100/1000 L
Display method			Output indicator
Environmental resistance	Enclosure rating		IP65 (IEC60529)
	Ambient temperature		-10°C to +60°C 14 to 140°F (no freezing)
	Relative humidity		35%RH to 85%RH (no condensation)
	Vibration resistance		10 to 500 Hz, power spectral concentration: 0.816 G ² /Hz, XYZ axes
	Shock resistance		100 m/s², 16 ms pulse, XYZ axes, 1000 times for each axis
Material	Sensor unit		PBT/PAR/iron
	Sensor surface		Special rubber
Weight			Approx. 115 g 4.06 oz

^{*1} Use PFA tubes in an environment with a temperature of 40°C 104°F or less.

KEYENCE AMERICA 1-888-539-3623(Toll Free) https://www.keyence.com 2024/12/14 Page 1 of 2

^{*2} Resin tubes that transmit ultrasonic waves.

^{*3} Gases that transmit ultrasonic waves. Measurement may be unstable due to the pressure inside of the pipe and the type of gas.

^{*4} Accuracy improves with longer response times. As a rule, this is by a proportion of √(250 ms/response time)x.

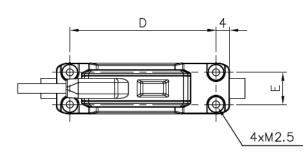
^{*5} This value is guaranteed by KEYENCE inspection facilities. Errors will be introduced by factors such as the condition and type of pipes as well as the temperature and type of gas.

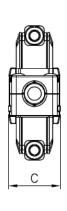


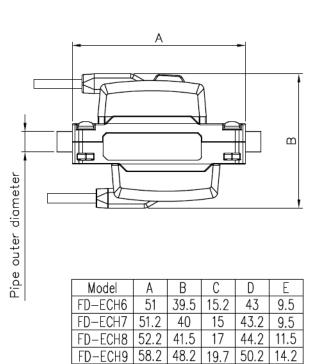
Dimensions

* Download CAD file or product manual for larger image/text and more detail.

FD-ECH6/ECH7/ECH8/ECH9/ECH10/ECH12/ECH13







FD-ECH10 58.6

FD-ECH12 58.4

FD-ECH13 58.6

48.6

50.6

51.3

19.7

21.7

50.6

50.4 16.2

50.6 16.2

14.2